

QUALITY & TRACEABILITY REPORTING

Orion



FEATURES

Central point of storage for all production data

Powerful quality assurance and performance reporting

Access data via any web browser

Scalable - from single station to plant wide

BENEFITS

Full data audit trail of all processes

1
<u>~~</u> ,

₿

Use data to improve quality and assist in seamless manufacturing



Process cycle time analysis

APPLICATIONS

Mechanical Assembly - Images, Measurements, Weld & Filling data

Traceability - Part ID, Batch & Serial number, Date & Time, Location

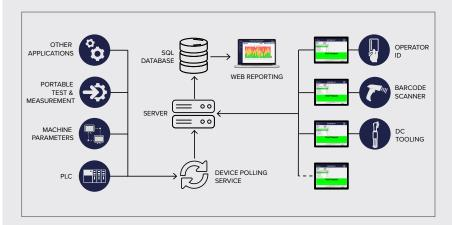
Critical Fastenings - Torque & Angle, Tool ID, Re-work management

Electrical Test - V, I, & R, Part ID, Control Module Data & DTC's

Orion[™] QTR (Quality & Traceability Reporting) is a poweful storage and reporting system specifically designed for deployment within the automotive and manufacturing industries.

Orion[™] captures data from a variety of sources in a manufacturing environment, including items such as station, shift, time, build no., component serial numbers, measured values and visual inspection data.

This data is identified against a unique ID (often VIN) along with time and location and stored within the database.



Typical Orion[™] Data Collection & Reporting Infrastructure

CORE DATABASE

The core Orion database is optimised to efficiently store and organise data from across the production line.

To ensure the robustness of the system, a separate process handles communications with the shop floor stations via HTTP XML transport providing transaction logging and good firewall performance.

WEB REPORTING

The collected data is integrated into a comprehensive analytics and reporting tool.

Most reports allow users to click through to detailed reports on the data, drilling down from a high-level summary to in-depth detail.

Standard reports include:

- Summary report
- **Right First Time report**
- Failures report •
- Throughput •
- WIP report

KEY BENEFITS

TRACEABILITY – the primary aim is to provide traceability of all processes on product assemblies. This data is used to guide the rectification processes, to allow buy off of assemblies and to provide short-term traceability history and manufacturing performance statistics.

ANALYSIS – standard reports provide an insight into the performance of your manufacturing process. Whether it is Throughput, Right-First-Time or trends on a specific parameter, the data is always available and up to date.

ACCESS – user access to monitoring and reporting systems is via secure web interfaces, enabling users from all parts of the company to access the system.

INTEGRATION – providing a central repository for the storage of all critical data that can be used by other company systems to improve quality and assist in seamless manufacturing.

DATA MANAGEMENT – providing services for distribution and storage of data associated with the system including archive.

SUPPORT – allowing a centralised view of the whole system's current and past performance.

INTEGRATION

The Orion[™] database is fully compatible with the requirements of **interfacing to other factory systems**. Buy-off, Traceability or other data transfer between Orion[™] and your system is configured to occur automatically, usually by XML or FTP transfers negating the need for knowledge of the database / server configuration.

ANALYTICS


The results analysis and reporting functions of Orion[™] allow **location and assembly based views of the stored data via a web browser** interface from anywhere within your organisation.

The system shows **latest and all results for a specific assembly**, the most common failures by station / zone and provides parameter access to examine the historic trend of value data (e.g. DC tooling fastening torque).


A wide variety of standard reports allows evaluation of the process on a machine / track area basis. These reports allow recovery of a complete history of the finished assembly or real-time monitoring of current failures.

Custom reports may be created (or output to Excel) to deliver specific data analysis requirements.

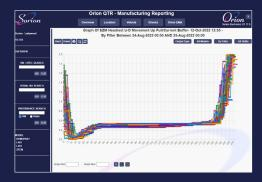
THE SORION SOLUTION



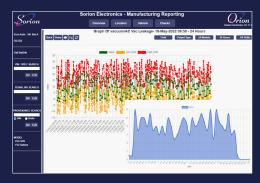
Orion[™] Summary Page



Process Cycle Time Analysis







Results Value Analysis



Sorion Electronics Ltd Magreal Industrial Estate Freeth Street, Ladywood Birmingham, B16 0QZ

Tel: **0121 454 8966** Email: sales@sorion.co.uk www.**sorion**.co.uk

